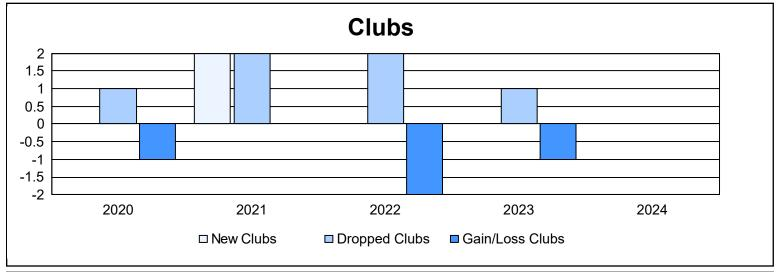
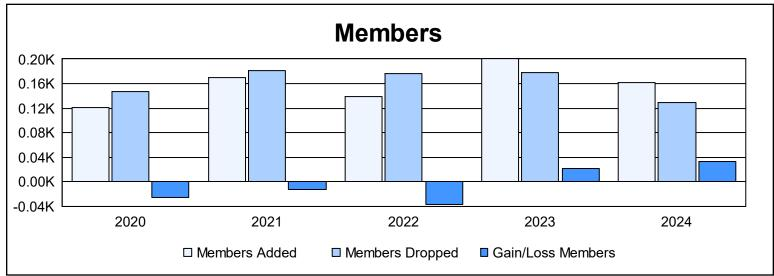
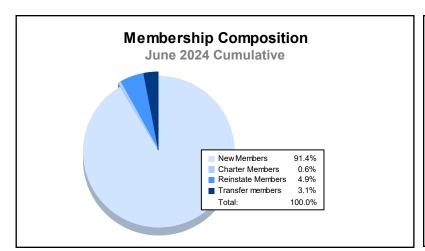
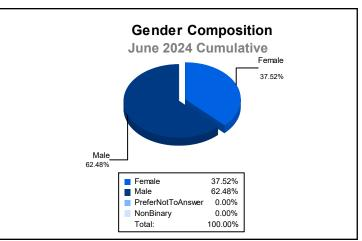
District 5M 5 As of June 2024 Cumulative

Year	New Clubs	Dropped Clubs	Gain/ Loss Clubs	New Members	Charter Members	Reinstate Members	Transfer Members	Total Member Added	Total Members Dropped	Gain/ Loss Members
2019-2020	0	1	-1	108	2	5	6	121	147	-26
2020-2021	2	2	0	104	57	5	3	169	181	-12
2021-2022	0	2	-2	132	0	3	4	139	176	-37
2022-2023	0	1	-1	179	6	7	8	200	178	22
2023-2024	0	0	0	148	1	8	5	162	129	33
Average	0	1	-1	134	13	6	5	158	162	-4









MBR0065 Page 2 of 2 8/14/2024 5:23:35PM